



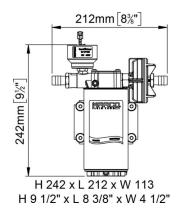


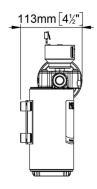


Quick Overview

Self-priming automatic electric pump with helical PTFE gears, integrated check valve and electronic control. Nickel-plated brass body and stainless steel shaft. Main applications: fresh water pressure systems and shower kits on boats, rubber dinghies, sailing boats and campers.

Part n.	Name	Voltage (V)	Consu mption (A)	Fuse (A)	Self- priming (m)	Pressur e (bar)	Flow rate (I/min)	Ports (BSP)	Hose (mm)	IP Prot ection	Motor power (W)	Weight (kg)
16468113	UP12/E	24	7	15	3	3,5	36	1/2"	16	67	360	4,9
16468115	UP12/E	12/24	14 / 7	25	3	2,5	36	1/2"	16	67	360	4,9














R6400014 R6400088 R6400015 R6400094









R6400059 R6400099 R6400078 R6400103









SCS / PCS

AT1 Accumulator tank, 2 l , white RJ11 Black cable with coupler for AT2 Accumulator tank, 5 l , white SCS 12/24V Speed control system for electronic pumps





tank 2 I with 1/2" T-nipple



PCS 12/24V Control panel for electronic pumps